

Overview of the LANL Globus Endpoint

GlobusWorld 2016 Lightning Talk Giovanni Cone





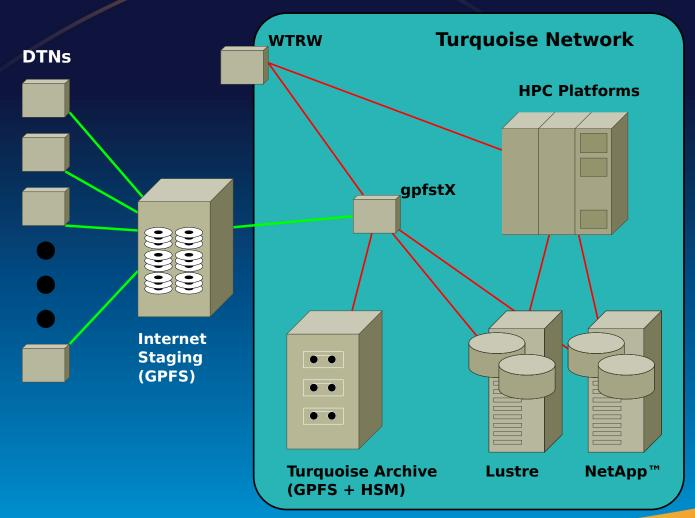


- Open Science users frustrated with access timeout via gateway (WTRW) system.
- scp and rsync transfer operations insufficient for transfer of large datasets (10s to 100s of TBs).
- Makeshift large data transfer solutions proved cumbersome to use and support.



Los Alamos NATIONAL LABORATORY EST. 1943

Basic Network Schematic

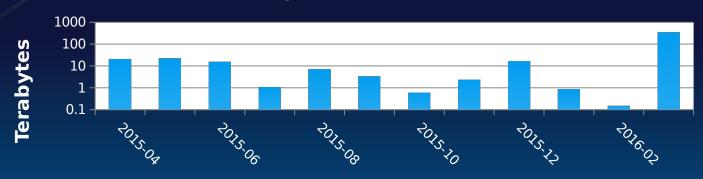




Usage History

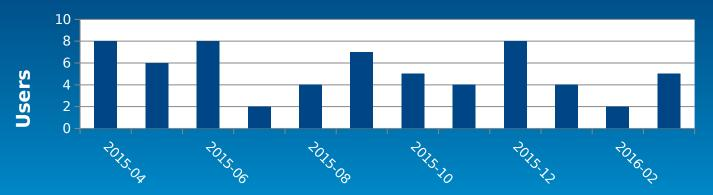


Terabytes per Month



Year and Month

Users per Month



Year and Month





Closing Comments

- Basic documentation for using Globus published on hpc.lanl.gov Intranet site.
- Data migration "shepherding" still a manual process from staging space to HPC file-systems.
- Usage levels over the past year less than management expected.
- Further performance improvements to be implemented pending funding and resources.

